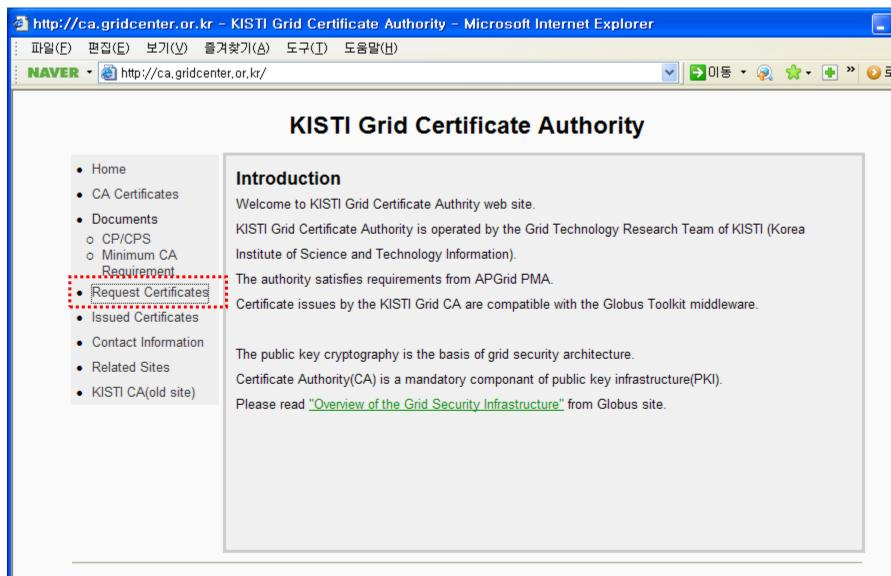
# How to Request User Certificate

사용자 인증서 신청 방법

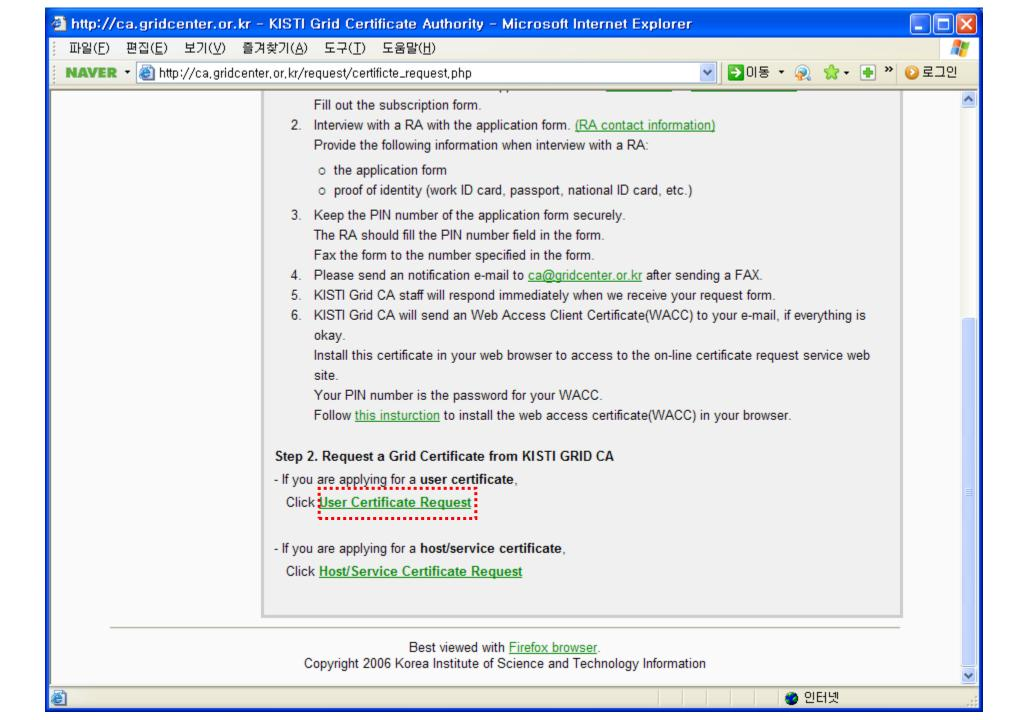
2007.10.01 2017.05.25(Update)



Best viewed with <u>Firefox browser</u>.

Copyright 2006 Korea Institute of Science and Technology Information







파일( $\underline{F}$ ) 편집( $\underline{E}$ ) 보기( $\underline{V}$ ) 즐겨찾기( $\underline{A}$ ) 도구( $\underline{T}$ ) 도움말( $\underline{H}$ )

NAVER ▼ (a) http://ca,gridcenter,or,kr/request/user\_certificate,php



## KISTI Grid Certificate Authority

- Home
- CA Certificates
- Documents
- o CP/CPS
- Minimum CA Requirement
- · Request Certificates
- · Issued Certificates
- · Contact Information
- · Related Sites
- · KISTI CA(old site)

### Instruction for requesting an User Certificate

By requesting a certificate, you indicate that you accept the <u>Certificate Policy and Certificate Practice</u>

<u>Statement</u> and that you agree to the <u>Subscriber Obligation</u> specified in the document.

#### Step 1. Enroll KISTI CA

Before requesting user certificate from KISTI GRID CA, you are required to enroll KISTI GRID CA.

#### Step 2. On-line Certificate Request

Click here to request user certificate in the Online Request Service.

If you don't have a WACC in your browser, the access to the web page is not permitted.

#### Step 3. Download and Import Certificate

Once your certificate is issued, we'll publish it on the website and send out a confirmation to inform your certificate is ready. You can simply download your certificate via the link provided in the e-mail and import it into your browser.

#### Step 4. Export the Certificate

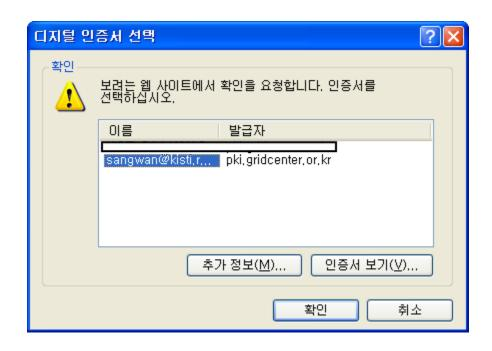
Refer to the following ppt files to know how to export certificate from the web browser. User certificate export: user cert export.ppt (Korean), user cert export.ppt (English)

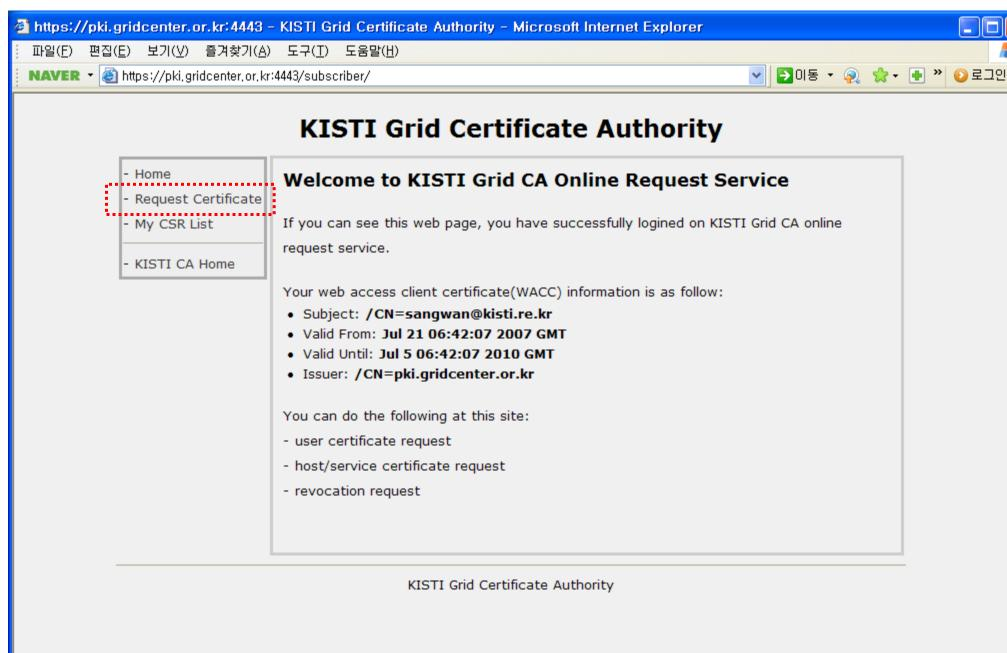
Best viewed with Firefox browser.

Converight 2006 Korea Institute of Science and Technology Information



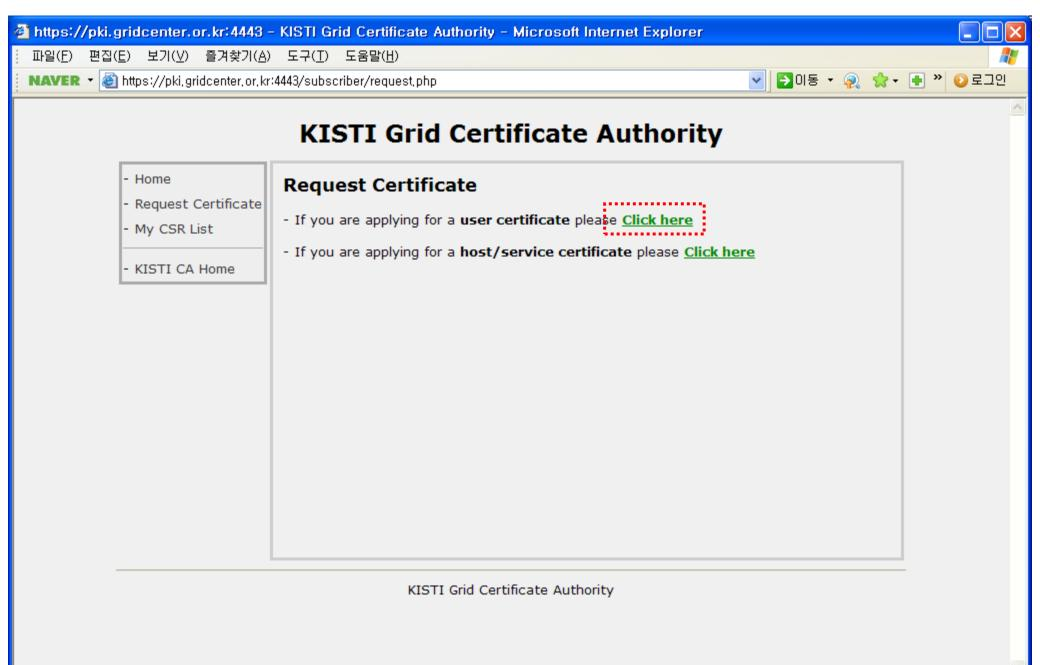


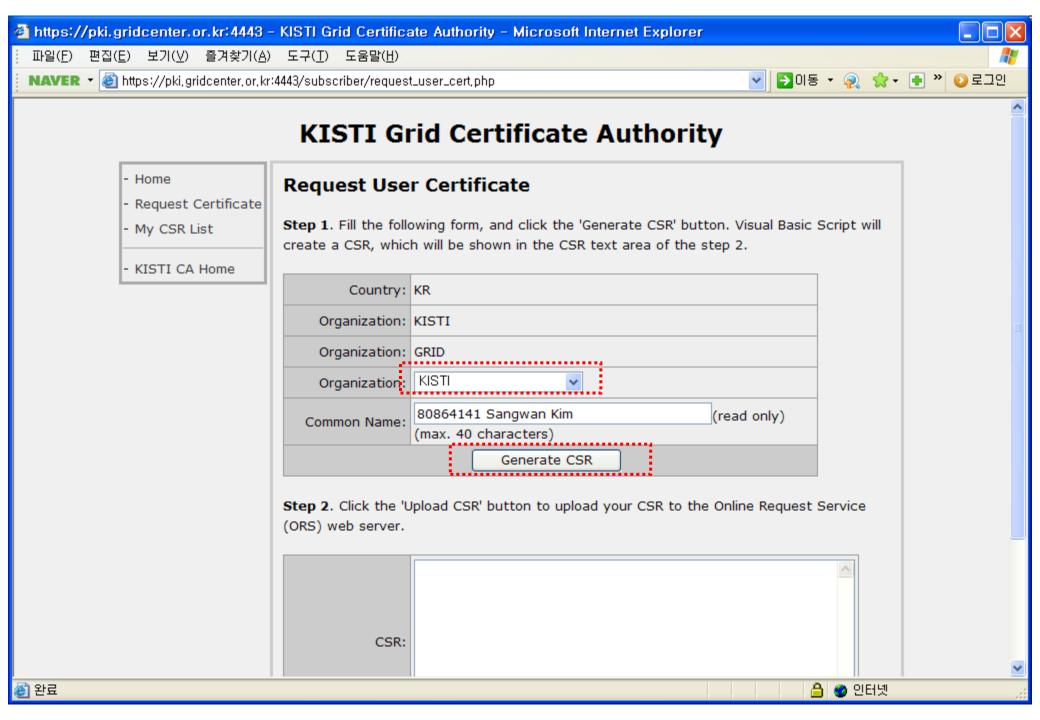


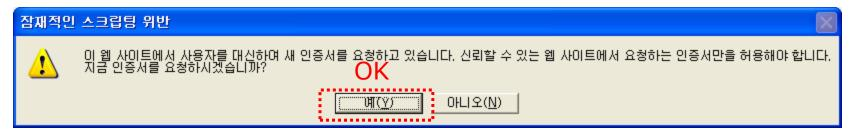


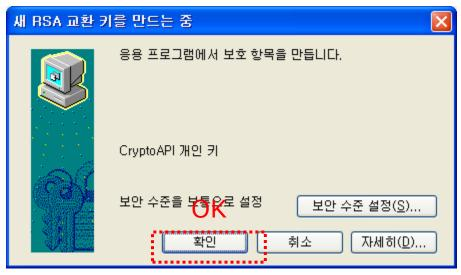




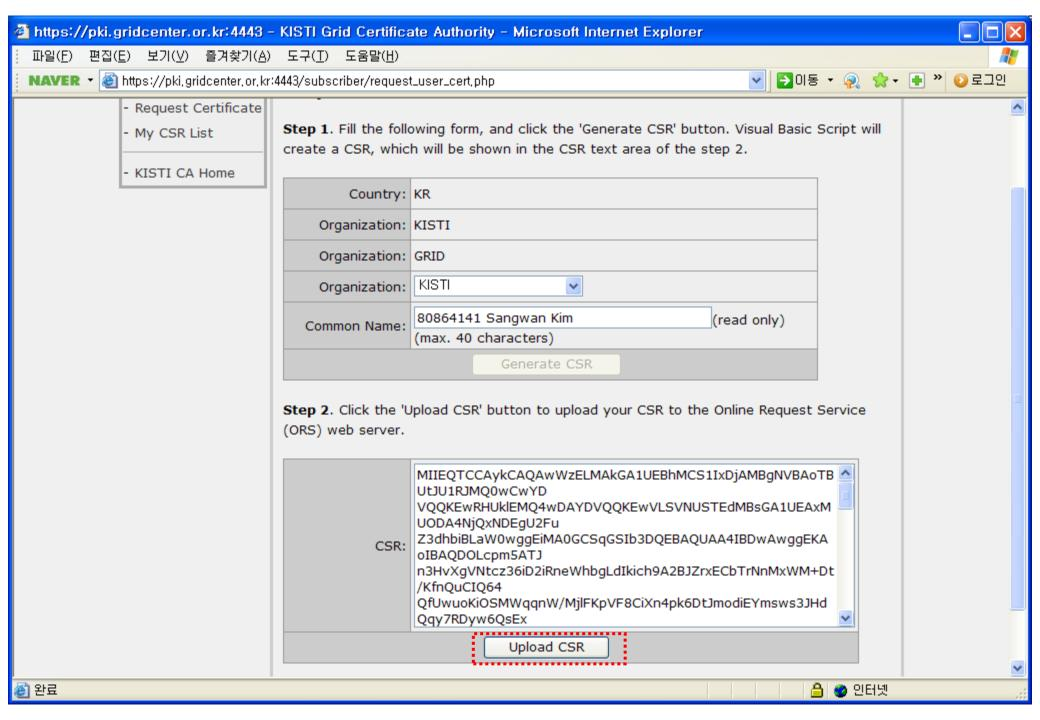












After finishing CSR upload process, for notification, please send an email to <a href="kisti-grid-ca@kisti.re.kr">kisti-grid-ca@kisti.re.kr</a> containing the following message.

To KISTI CA manager,

I have uploaded my user certificate request,

please sign the CSR.

FROM: Your Name